
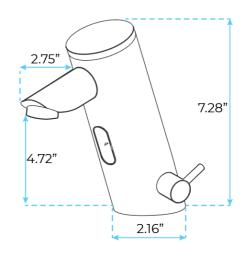


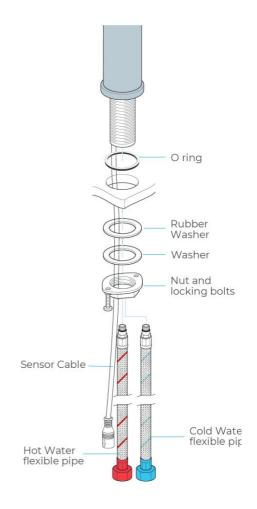
## BATHSELECT PLATINUM THERMOSTATIC TEMPERATURE CONTROL AUTOMATIC COMMERCIAL SENSOR FAUCET SOLID BRASS CONSTRUCTION IN CHROME SPECS





## Specs:

- Installation Type: Deck Mounted
- Installation Holes: One Hole
- - Flow Rate: 1.8 GPM (6.81 L/min)
- - Valve Type: Ceramic Valve
- Suitable Water Pressure: 0.3-1.2
  MPa
- Temperature of environment:1-45° C (Cold & Hot water )
- - Electric Power: DC Dry Battery
- Dia of inlet pipe: G1/2"
- - Dia of outlet pipe: G1/2"
- Power: DC6V (4AA Alkaline batteries)
- Power consumption in static:<0.5 mW</li>
- Detection Zone: Factory set 30cm
- Protection degree: IP56



Visit Product Page

